



RSJ310 DRYMASTER ALPHA JACKET

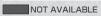
- ·Waterproof and Breathable DRYMASTER nylon outer shell construction with Teflon HT coating.
- ·T-DRY mesh liner.
- ·Removable and adjustable CE approved armor on shoulders, elbows and PE vented foam padding on back.
- ·360° visible reflective print for increased visibility in night time.
- · Adjuster on upper arm and forearm for better fit.
- ·Waist adjuster for better fit.
- ·Large zippered vents on side for airflow.
- ·Belt loop connection tab on back.
- ·Women's pattern available.





TOU OB/SIZE LINE LIB

IE UP												
WS	WM	WL	WXL	S	MS	М	LS	L	XL	XXL	3XL	4XL
		WS WM										



























RSJ318 ARMED HIGH PROTECTION MESH JACKET

- ·Heavy duty polyester mesh and nylon outer construction.
- ·T-DRY inner liner.
- ·Removable and adjustable CE hard protector on elbow and shoulder.
- ·Removable and adjustable hard chest protector and CE level 2 back protector.
- ·Stainless steel + Molded PU external slider on shoulder.
- EVA foam padding on collarbone, rib and back.
 Reflective print for increased visibility in night time.
 Adjuster on upper arm and forearm for better fit.
 Waist adjuster for better fit.

- ·Flex action panel on elbow and back shoulder.





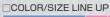






CE CE CCPS T-DRY Reflective





COLOR	WS	WM	WL	WXL	S	MS	М	LS	L	XL	XXL	ЗXL	4XL
BLACK													
BLACK/RED													
RED/BLACK													
WHITE/BLACK													







RSJ313 RACER MESH JACKET

- •Durable polyester mesh and nylon outer shell construction.
- ·T-DRY mesh liner.
- ·Removable and adjustable CE approved armor on shoulders, elbows and PE vented foam padding on back.
- ·360° visible reflective print for increased visibility in night time.
- Adjuster on upper arm and forearm for better fit.
 Waist adjuster for better fit.
- ·External pocket on left chest.














CE CHS T-DEF





COLOR	WS	WM	WL	WXL	S	MS	М	LS	L	XL	XXL	ЗXL	4XL
BLACK/RED													
BLACK/WHITE													
BLACK/GOLD													
WHITE/BLACK													
WHITE/BLUE													
WHITE/GREEN													



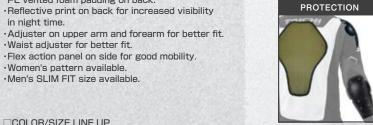


RSJ320 CROSSOVER MESH JACKET

- •Polyester mesh and nylon outer shell construction. •T-DRY mesh liner.
- Removable and adjustable CE Lv2 approved armor on shoulders, elbows and PE vented foam padding on back.
 Reflective print on back for increased visibility

 PROTECTION
- in night time.

- ·Women's pattern available.
- ·Men's SLIM FIT size available.



TOOLOR/CIZE LINE LID

LULUR/SIZE LIN	IE UF								1,771	1907	C 1785	4848	Bull STATE
COLOR	WS	WM	WL	WXL	S	MS	М	LS	L	XL	XXL	ЗXL	4XL
BLACK/BLUE													
BLACK/RED													
BLACK/PINK(WOMEN'S)													
BLACK/WHITE													
WHITE/BLACK													
WHITE/RED													



























RSJ319 VIENTO AIR JACKET

- \cdot Polyester mesh and nylon outer shell construction. \cdot T-DRY mesh liner.
- $\cdot \text{Removable and adjustable CE Lv2 approved armor on shoulders, elbows and} \\$
- PE vented foam padding on back.
- ·Reflective print on back for increased visibility in night time.
- ·Adjuster on upper arm and forearm for better fit.
- ·Waist adjuster for better fit.
- ·Women's pattern available.



COLOR/SIZE LINE LID

_CULUN/SIZE	LIIVE	UP											
COLOR	WS	WM	WL	WXL	S	MS	М	LS	L	XL	XXL	3XL	4XL
GRAY													
CHARCOAL													
KHAKI													



























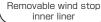
RSJ315 INGRAM MESH JACKET

- ·Polyester mesh and nylon outer shell construction. ·T-DRY inner liner.
- Removable and adjustable CE approved armor on shoulders, elbows and PE vented foam padding on back.
- Removable wind stop inner liner.

 60° visible reflective print for increased visibility in night time.
- ·Adjuster on upper arm and forearm for better fit.
- ·Waist adjuster for better fit.
- ·Flex action panel on side for good mobility.















SOUDER COMPANY ABBICABLE REFIECTIVE





COLOR/GIZE LINE LID

LCULUR/SIZE LIN	EUP												
COLOR	WS	WM	WL	WXL	S	MS	М	LS	L	XL	XXL	3XL	4XL
BLACK													
BLACK/RED													
WHITE/BLACK													
WHITE/BLUE													
WHITE/RED													







RSJ323 CREW MESH JACKET

- ·Soft touch nylon and polyester mesh outer construction.
- Soft touch nylon and polyester mesh outer construction.
 Removable adjustable CE approved armor on shoulder and elbow.
 Foam padding on back.
 Reflector print for visibility in night time.
 Adjuster on upper arm and forearm for better fit.
 Women's pattern available.





GOLOH/SIZE LIN	IL OF												
COLOR	WS	WM	WL	WXL	S	MS	М	LS	L	XL	XXL	3XL	4XL
WHITE/BLACK													
BLACK													
BLACK/WHITE													
BLACK/PINK (WOMEN'S)													
BLACK/RED													
BLACK/GRAY													























RSJ322 IGNITION MESH JACKET

- Durable polyester mesh and nylon outer shell construction.

 Removal and adjustable CE hard protector on elbow and shoulder, and PE vented foam padding on back.

 Reflective print for increased visibility in night time.

 Adjuster on upper arm and forearm for better fit.

 Waist adjuster for better fit.

 T-DRY mesh liner.

 PROTEC



COLOR/SIZE LIN	E UP								13000	Property.	320NB	131 321	2000
COLOR	WS	WM	WL	WXL	S	MS	М	LS	L	XL	XXL	ЗXL	4XL
BLACK													
BLACK/RED													
GRAY/BLACK													

NOT AVAILABLE









SMOURH STORMER Reflective








RSJJ19 HYBRID MESH JACKET

- •Polyester mesh and nylon outer shell construction.
- ·T-DRY mesh liner.
- Removable and adjustable CE approved hard shell armor on elbows and shoulders and PE vented foam padding on back.
 Removable and adjustable hard chest protector.

- Reflector on front and back for increased visibility in night time.
 Adjuster on upper arm and forearm for better fit.
 Waist adjuster for better fit.









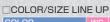






CE T-DRI





_OOLOI // OIZE LIIV	_ 01												
COLOR	WS	WM	WL	WXL	S	MS	М	LS	L	XL	XXL	ЗXL	4XL
BLACK													
BLACK/NEON													
BLACK/WHITE													
GRAY/BLACK													





RSJJ14 SPLIT AIR JACKET

- •Polyester mesh and nylon outer shell construction.
- ·T-DRY mesh liner.
- Removable and adjustable CE approved hard shell armor on elbows and shoulders and PE vented foam padding on back.
 Removable and adjustable hard chest protector.

- Reflector on front and back for increased visibility in night time.
 Adjuster on upper arm and forearm for better fit.

 Waist adjuster for better fit.

- ·Women's pattern available.



COLOR/SIZE LIN	IE UP									SHIP	43.430	1000	actions.
COLOR	WS	WM	WL	WXL	S	MS	M	LS	L	XL	XXL	ЗXL	4XL
BLACK													
BLACK/NEON													
BLACK/WHITE													
GRAY/BLACK													



















RSJ321 WR PARKA

- Nylon with Teflon HT coating construction.
 Water resistant.
 Ultra thin and flexible CE approved armor on shoulders and elbows.
 Reflection print on back for increased visibilityin night time.
 Large air ventilation on side.
 Removable hood equipped.
 Women's pattern available.

- ·Women's pattern available.





COLOR	WS	WM	WL	WXL	S	MS	М	LS	L	XL	XXL	3XL	4XL
DELTA BLUE													
BRUSH GRAY													
CAMONOGRAM													
ESCHER NAVY													
DELTA PINK (WOMEN'S)													
DELTA WHITE													

























RSJ307 AIR PARKA

- ·Soft touch nylon and polyester mesh outer shell construction.
- ·T-DRY mesh liner.
- Removable and adjustable light weight armor(non-CE) on shoulders, elbows and PE vented foam padding on back.

 Reflective print on back for increased visibility in night time.
- ·Removable hood equipped.
- ·Waist draw code for better fit.
- ·Women's pattern available.





COLOB/SIZE LINE UP

_OOLOW OILL LIN	_ 0.												
COLOR	WS	WM	WL	WXL	S	MS	М	LS	L	XL	XXL	3XL	4XL
BLACK/WHITE													
CAMONOGRAM													
BRUSH GRAY													
BRUSH GRAY (WOMEN'S)													
DELTA PINK (WOMEN'S)													
ESCHER NAVY													
DELTA YELLOW													



















RSJ316 AIR TRACK PARKA

- •Soft touch polyester jersey knit outer shell construction.
 •Removable and adjustable light weight armor(non-CE) on shoulders, elbows and PE vented foam padding on back.
- Reflective print on back and arms for increased visibility in night time.
- ·Women's pattern available.




□COLOR/SIZE LINE UP S MS M LS L XL XXL 3XL 4XL

BLACK DELTA G.METAL CAMO GRAY/PINK (WOMEN'S) KHAKI



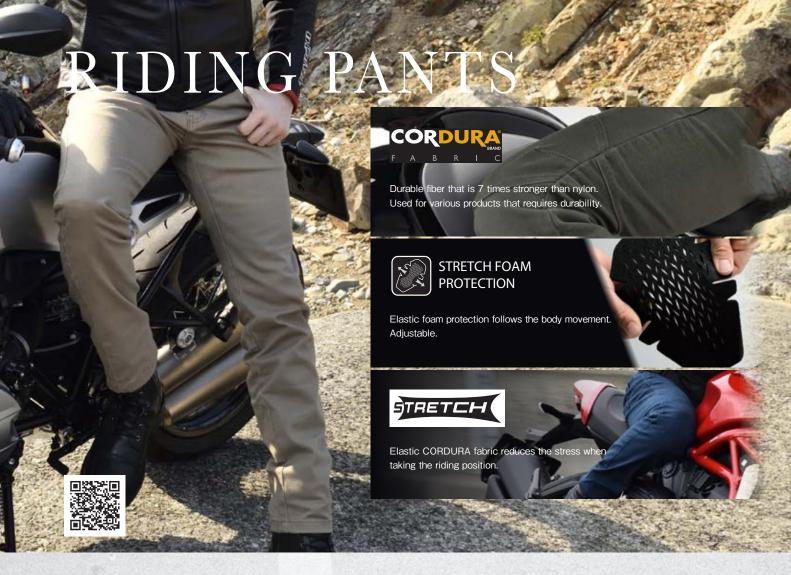






CCPS T-BRY WOMEN'S





RSY253 3D CORDURA STRETCH PANTS CORDURA STRETCH T-LIKE TO STRETCH TO STRETCH











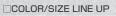
- ·Anatomical pattern for riding.
- · Durable and elastic Cordura constraction.
- ·Reflective print.
- ·Women's pattern available.
- · Adjustable perforated elastic foam padding on knees.
- ·T-DRY for knee padding pocket.












COLOR	W25	W26	W27	W28	29	30	31	32	33	34	36
CAMO											
CHARCOAL											
KHAKI											
NAVY											







RSY252 CORDURA STRETCH PANTS









- ·Durable and elastic Cordura constraction.
- ·Reflective print.
- ·Women's pattern available.







□COLOR/SIZE LINE UP

色名	W25	W26	W27	W28	29	30	31	32	33	34	36
CHINO											
CAMO											
KHAKI											
NAVY											
CAMEL											







RSY550 WINDPROOF STRETCH DENIM

- · 3layer stretch lamination wind block denim.
- ·Reflective print.
- ·Women's pattern available.

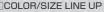












LIGOLOH/ SIZE LINE OF											
COLOR	W25	W26	W27	W28	29	30	31	32	33	34	36
BLACK											
CHINO											
INDIGO											
STONE WASH BLUE											













- ·Polyester mesh and nylon outer shell construction.
- ·T-DRY mesh liner.
- ·CE approved armors on knees (adjustable) and foam padding on hip.
- ·Reflective print on back of knee and bottom for visibility in night time.
- ·Waist adjuster for better fit.
- ·Flame retarding Schoeller dynatec fabric on calf.
- ·Women's pattern available.



BLACK/WHITE

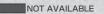
BLACK







_GOLOTI/SIZE LINE OI												
COLOR	WM	WL	М	BM	2BM	ЗВМ	L	BL	2BL	XL	BXL	XXL
BLACK												
BLACK/BLUE												
BLACK/RED												
BLACK/WHITE												









RSY248 DRYMASTER CARGO PANTS DRYMASTER CARGO PANTS DRYMASTER CARGO PANTS DRYMASTER CARGO PANTS DRYMASTER CARGO PANTS













- ·Waterproof and breathable DRYMASTER nylon outer shell construction with Teflon HT coating.
- ·CE approved armor on knee. (adjustable)
- ·Hip foam padding. ·Air vents on back thigh. ·Reflective print. ·Flame retarding Schoeller dynatec fabric on calf.
- ·Length adjusting button on hem. ·Waist adjuster.
- ·All season model. ·Woman's pattern available.










□COLOR/SIZE LINE UP



NOT AVAILABLE



RSY247 QUICK DRY CARGO PANTS

- ·Ultra water repellent and breathable stretch fabric construction.
- ·CE approved armor on knee (adjustable).
- ·Waist adjuster.
- ·Reflective print for increased visibility in night time.
- ·Women's pattern available.









CAMOUFLAGE

COLOR/SIZE LINE UP

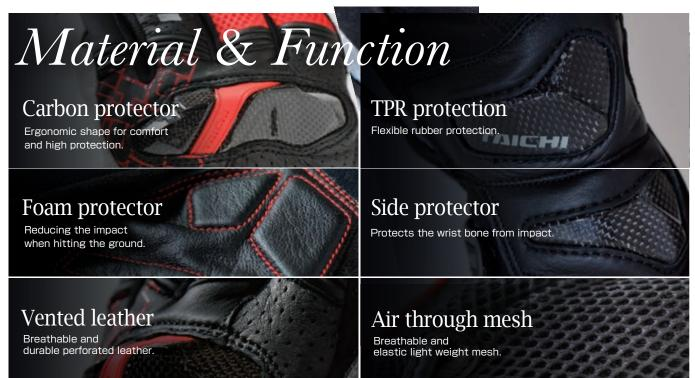
- OOLOI I/ SIZE E							10000	100.00		2000		
COLOR	WM	WL	M	вм	2BM	3BM	<u>L</u>	BL	2BL	XL	BXL	XXL
KAHKI												
BLACK/CHARCOAL												
CAMOUFLAGE												
NOT AVAILA	ABLE											





GLOVE





Action panel

Placed on for mobility.



mcFJ@

Fixing the inner liner with a patented adhesive tape. Almost one layer fitting and superior grip along finger-tip areas are achieved.



Smart phone compatible

Touchscreen friendly material on finger-tips of thumb and index finger.



* Function differs from each models.

* Smart phone compatible does not guarantee to work on every touchscreens or model.

RST441 RAPTOR LEATHER GLOVE



RST422 HIGH PROTECTION LEATHER GLOVE

- ·Goat skin and cow leather outer shell construction.
- ·Mid cuff length.
- ·Originally molded carbon hard knuckle protection uniquely designed for left and right hand.
- •Polyester mesh liner with mcFit technology.
- •Synthetic leather reinforcement on palm.
- •Perforated panel on side of fingers for airflow.
- ·Floating knuckle structure for better fit and maneuverability.
- \cdot Velcro closure on wrist for secure fit.
- $\cdot \textbf{Flex panel on finger for maneuverability}.$
- $\cdot \text{SPS}$ (Scaphoid Protection System) to protect Scaphoid.
- ·Smart phone compatible. ·All season model.

■SIZE:M·L·XL·XXL



















WHITE/BLACK

BLACK

BLACK/RED

RST445 STEALTH LEATHER GLOVE

- ·Perforated goat skin for airflow and maneuverability.
- •Polyester mesh liner with mcFit Technology.
- ·Hard rubber protection on knuckle and palm.
- ·Perforation on palm for airflow.
- ·Velcro closure on wrist for secure fit.
- ·Action flex panel.
- ·EVA foam padding on palm.
- ·Smart phone compatible.

■SIZE:M·L·XL·XXL·*3XL(*BLACK only)















42

RST442 RAPTOR MESH GLOVE



- ·Maximum protection mid-cuff length mesh glove.
- · Mesh panel on side of fingers for airflow.
- ·Synthetic leather reinforcement on palm.
- ·3D anatomical pattern on palm.
- ·Carbon knuckle protection.
- ·Velcro closure on wrist for secure fit.
- •Carbon protection on palm and wrist.
 •Anti slip silicone print on index finger for better grip.
- ·Smart phone compatible.

■SIZE:S·M·L·XL·XXL

















RST443 ARMED MESH GLOVE



- ·Nylon mesh outer shell construction for superior airflow.
- ·Originally molded carbon hard knuckle protection designed asymmetry for left and right hand.
- ·3D anatomical pattern on palm.
- ·Wrist Velcro closure for secure fit.
- ·Stretch panel on finger for maneuverability.
- •EVA foam padding on side.
- ·Smart phone compatible.

■SIZE:S (except BLACK/GREEN·BLUE) · M·L·XL·XXL

















RST444 VELOCITY MESH GLOVE

- ·Nylon mesh outer shell construction for superior airflow.
- ·Carbon knuckle protection.
- ·Anti slip silicone print on index and middle finger.
- ·Synthetic leather reinforcement on palm.
- •Power mesh on side of finger for extreme airflow and maneuverability.
- · Velcro closure on wrist for secure fit.
- \cdot EVA foam padding on palm and side.
- ·Action panel on finger for maneuverability.
- ·Smart phone compatible.

■SIZE:MEN'S/S·M·L·XL·XXL·3XL
WOMEN'S/WM·WL
(BLACK/WHITE·BLACK/RED only)





















RST438 SURGE MESH GLOVE

- ·Nylon mesh outer shell construction for superior airflow.
- ·TPR knuckle protection.
- •TPR protection on fingers.
- ·Anti slip silicone print on index finger.
- ·Synthetic leather reinforcement on palm.
- $\boldsymbol{\cdot} \text{Mesh}$ panel on side of fingers for airflow.
- Velcro closure on wrist for secure fit.EVA foam padding on palm and side.
- Smart phone compatible.

 \blacksquare SIZE:M·L·XL·XXL















RST431 RUBBER KNUCKLE MESH GLOVE



- ·Nylon mesh outer shell construction for superior airflow.
- ·Rubber knuckle protection.
- · Anti slip silicone print on index and middle finger.
- ·Synthetic leather reinforcement on palm.
- ·Mesh panel on side of fingers for airflow.
- ·Velcro closure on wrist for secure fit. \cdot EVA foam padding on palm and side.
- ·Action panel on finger for maneuverability.
- ·Smart phone compatible.

■SIZE:MEN'S/S·M·L·XL·XXL WOMEN'S/WM·WL(BLACK/WHITE· BLACK·BLACK/RED only)















RST437 URBAN AIR GLOVE



- ·Nylon mesh outer shell construction for superior airflow.
- ·Soft protection on knuckle.
- · Anti slip silicone print on index and middle finger.
- ·Synthetic leather reinforcement on palm.
- ·Mesh panel on side of fingers for airflow.
- · Velcro closure on wrist for secure fit. •EVA foam padding on palm and side.
- ·Smart phone compatible.

■SIZE:MEN'S/S·M·L·XL·XXL WOMEN'S/WM/WL (BLACK · CAMONOGRAM·ESCHER NAVY only)



ESCHER NAVY

















RST439 OutDry RAIN GLOVE

- ·OutDry waterproof construction.
- •Foam padding.
 •Reflective print on finger.
- ·Smart phone compatible.



















RST440 OutDry BLITZ RAIN GLOVE

- ·OutDry waterproof construction.
- •TPR knuckle protector.
- ·Foam padding.
- Reflector print on finger.Smart phone compatible.

